

uControl™ MC4-26-20


Built to Perform in High Heat and High Vibration Areas

Easy to Scale Up or Down Within the Hardware Family

Features Universal Inputs and Flexible Proportional Outputs

Open/Short Circuit
Protection and
Overcurrent Protection

High-Current Model Available



FLEXIBLE CONTROLLER FOR HARDWORKING EQUIPMENT

Part of the complete series of scalable uControl mobile controllers, the MC4-26-20 offers flexible I/O options for a variety of equipment needs and applications. Featuring multiple CAN interfaces, extensive inputs and software selectable outputs, MC4-26-20 controllers deliver extreme durability with precision control for any job.

Simplify your equipment control using reliable, software selectable, universal outputs with feedback. The MC4-26-20 controller works great with extended low voltage operation and also provides short circuit and overload protection. MC4-26-20 controllers feature a rugged IP69K-sealed aluminum enclosure with gel

potting that allows it to be mounted where you need it, including high-heat and high-vibration areas like in engine compartments or on attachments.

FLEXIBLE PROGRAMMING OPTIONS

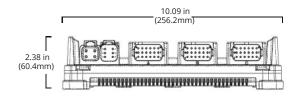


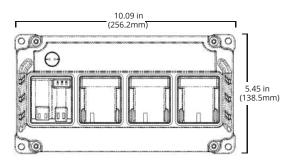
Advanced programming environment with support for structured text, ladder logic, and block diagrams.

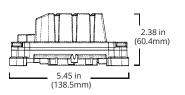
IP 69K C € e-Mark ISO-13766
REACH / RoHS

ENOVATIONCONTROLS.COM/MC4-26-20

DIMENSIONS







PRODUCT SPECIFICATIONS

26 INPUTS			
UNIVERSAL ANALOG / H	IGH	1	
FREQUENCY UNIVERSAL ANALOG			
20 OUTPUTS (SOFTWARE SELECTABLE)			
4A PWM (FEEDBACK)		1	
DUAL-RANGE PWM 4A / 0.5 A (FEEDBACK)		0	
		1	
HARDWARE		0	
CAN 2.0B / J1939	3 Channels		

HARDWARE		0
CAN 2.0B / J1939	3 Channels	
SENSOR SUPPLY	(2) 400mA max @ 5 or 10 VDC [Software Selectable Voltage]	
CONNECTORS	J1A (4 pin) - DTP06-4S J1B (6 pin) - DT06-6S-E008 J2 (18 pin - A key) - DT16-18SA-K004 J3 (18 pin - B key) - DT16-18SB-K004 J4 (18 pin - C key) - DT16-18SC-K004	
LED INDICATORS	(1) Green - Power Status (1) White - Software Configurable (1) Blue - Software Configurable	
DIMENSIONS	10.09 x 5.45 x 2.38 in (256.2 x 138.5 x 60.4 mm)	

△ WARNING: This product may expose you to chemicals which are known to the State of California to cause cancer. For more information, go to www.P65Warnings.ca.gov.

POWER SUPPLY	
SUPPLY VOLTAGE	6-32 VDC, Nominal Operation @ 12 /24 VDC
PEAK SUPPLY VOLTAGE	36 VDC
MAXIMUM CURRENT	50 A (25 A with only 1 Power / 1 GND
IDLE CURRENT 12/24 VDC	connected) < 200mA @ 12VDC < 100mA @ 24VDC
STANDBY CURRENT 12/24 VDC	< 5mA @12VDC < 2.5mA @ 24VDC
SLEEP PIN	Control sleep and wake functionality

ENVIRONMENTAL	
OPERATING TEMPERATURE	-40° to +221°F (-40° to +105°C)
STORAGE TEMPERATURE	-40° to +257°F (-40° to +125°C)
OPERATING ALTITUDE	0 - 4000 meters
PROTECTION	IP67, IP69K with Protective Boot
VIBRATION	5.82 Grms, 8 hours per axis
SHOCK	±50G, 6ms
HOUSING	Cast aluminum housing, soft-gel potted for extreme ruggedness and durability
EMC/EMI	2014/30/EU (CE / E-MARK), CISPR 11, CISPR 25, EN 60945, EN 61000-4-2, EN 61326-1, SAE J1113- 2, SAE J1113-4, SAE J1113-11, SAE J1113-12, SAE J1113-13, SAE J1113-21, SAE J1113-22, SAE J1113-26, SAE J1455

FOR MODEL & PART INFORMATION

FOR MANUAL & SUPPORT DOCUMENTS

FOR SUPPORT & WARRANTY

ENOVATIONCONTROLS.COM/MC4-26-20

SUPPORT.ENOVATIONCONTROLS.COM

ENOVATIONCONTROLS.COM/SUPPORT

SALES CONTACT



CONTACT

sales@rajkotmarinellc.ae
 +971 6 7487580
 www.rajkotmarine.com

Jerf Industrial Area 1, P.O Box 5861 Ajman, UAE

RAJKOT MARINE LLC



